## Pointers & Structures

SESSION 9

#### Pointers

A special variable that contains the "address" of the memory location of another variable

Declaring a pointer variable in C

int \*p

## Introduction to Pointers

When we declare a variable some memory is allocated for it. The memory location can be referenced through the identifier "i". Thus, we have two properties for any variable : its address and its data value. The address of the variable can be accessed through the referencing operator "&". "&i" gives the memory location where the data value for "i" is stored.

A pointer variable is one that stores an address. We can declare pointers as follows int\* p; .This means that p stores the address of a variable of type int.

## Introduction to Pointers

Q: Why is it important to declare the type of the variable that a pointer points to? Aren't all addresses of the same length?

A: It's true that all addresses are of the same length, however when we perform an operation of the type "p++" where "p" is a pointer variable, for this operation to make sense the compiler needs to know the data type of the variable "p" points to. If "p" is a character pointer then "p++" will increment "p" by one byte (typically), if "p" were an integer pointer its value on "p++" would be incremented by 2 bytes (typically).

## Introduction to Pointers

Summary of what was learnt so far:

• Pointer is a data type that stores addresses, it is declared as follows:

int\* a;

char\* p; etc.

- The value stored in a pointer p can be accessed through the dereferencing operator "\*".
- The address of a memory location of a variable can be accessed through the reference operator "&".
- Pointer arithmetic: only addition and subtraction are allowed.

## Pointers and Arrays

The concept of array is very similar to the concept of pointer. The identifier of an array actually a pointer that holds the address of the first element of the array.

Therefore if you have two declarations as follows:

- "int a[10];" "int\* p;" then the assignment "p = a;" is perfectly valid
- Also "\*(a+4)" and "a[4]" are equivalent as are "\*(p+4)" and "p[4]".
- The only difference between the two is that we can change the value of "p" to any integer variable address whereas "a" will always point to the integer array of length 10 defined.

#### Character Pointers, Arrays and Strings

What is a String?

- A string is a character array that is '\0' terminated.
- E.g. "Hello"

What is a Character array?

- It is an array of characters, not necessarily '\0' terminated
- E.g. char test[4] = {'a', 'b', 'c', 'd'}; <this char array is not zero terminated>

What is a character pointer?

- It is a pointer to the address of a character variable.
- E.g. char\* a; <this pointer is not initialized>

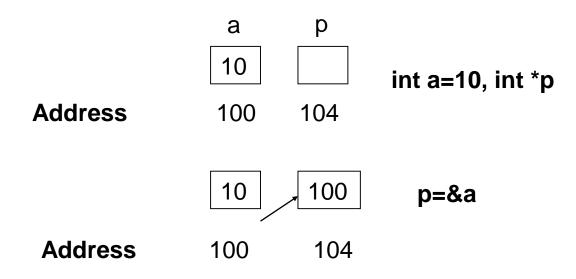
## Examples

char\* a = "Hello";

- a -> gives address of 'H'
- \*a -> gives 'H'
- a[0] -> gives 'H'
- a++ -> gives address of 'e'
- \*a++ -> gives 'e'
- a = &b; where b is another char variable is perfectly LEGAL. However "char a[100];" "a =&b;" where b is another char variable is ILLEGAL.

#### Assigning an Address to a pointer

int a = 10 int \*p p = &a



## Pointers (Contd.)

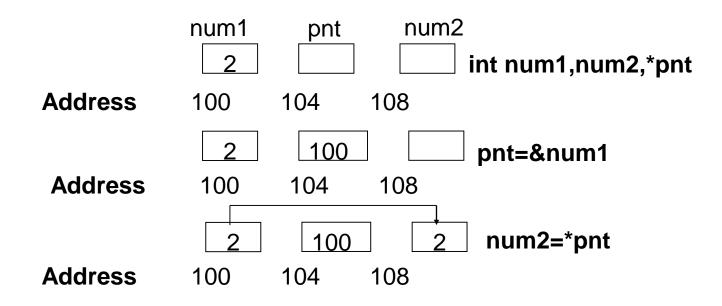
char c = 's', \*cp

cp = &c

c is a variable of type character cp is a pointer that points to c

#### Retrieving Values from a Pointer

int num1=2,num2,\*pnt pnt=&num1 num2=\*pnt



## Pointers in C#

## POINTER

A **pointer** is a programming language object, whose value refers to (or "points to") another value stored elsewhere in the computer memory using its memory address.

A **pointer** is a variable whose value is the address of another variable i.e., the direct address of the memory location. similar to any variable or constant, you must declare a pointer before you can use it to store any variable address.

Pointer types are not tracked by the default garbage collection mechanism.

## **Unsafe Codes**

The C# statements can be executed either as in a safe or in an unsafe context. The statements marked as unsafe by using the keyword unsafe runs out side the control of Garbage Collector. Remember that in C# any code involving pointers requires an unsafe context.

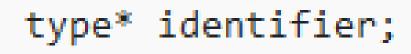
Remember to enable unsafe code in the **Project Designer**; choose **Project, Properties** on the menu bar, and then select **Allow unsafe code** in the **Build** tab.

			-	Sol	ution Explorer		🕶 👎	$\times$
			~	G	୍ର 🖆 ୍ତ୍ର 🖨 🖸	o 🗿 🗡 🔎 🔀	-	
			+	Sea	rch Solution Explorer (Ct	rl+;)	Q,	- <
					Solution 'ConsoleAppl			
	± ⊕	Build Rebuild Clean Publish Run Code Analysis			ConsoleApplication ConsoleApplication Properties References Capp.config Capp.config Capp.config	n2		
		Scope to This New Solution Explorer View Calculate Code Metrics						
		Add		Þ	tion Explorer Team Exp	olorer		
		Add Reference			erties			×
	苗	Add Service Reference			soleApplication2 Proje	ct Properties		-
		Manage NuGet Packages						
	*I <u>5</u>	View Class Diagram			oject File	ConsoleApplication	2.csproj	
	ø	Set as StartUp Project			oject Folder	C:\Users\Administr	ator\docun	ner
		Debug		►				
	- <b>1</b> 20	Add Solution to Source Control						
	ж	Cut	Ctrl+X					
	പ	Paste	Ctrl+V					
- 1	×	Remove	Del					
	X::::	Rename						
		Unload Project			ect File name of the file contair	and build configuration	n and othe	ar
	ð	Open Folder in File Explorer			rmation about the proje		n, and othe	
	s	Properties	Alt+Ente	er	Col 1	Ch 1	IN	IS

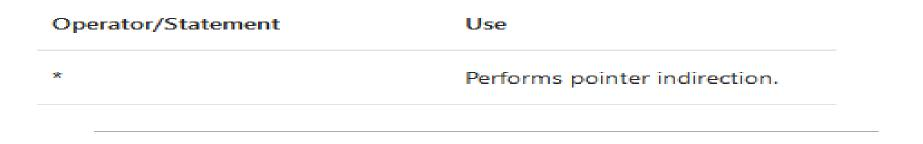
## Allow unsafe code

Application	Configuration: Active (Debug) V Platform: Active (Any CPU) V				
Build	Active (bebag)				
Build Events	General				
Debug	Conditional compilation symbols:				
Resources					
Services	✓ Define DEBUG constant				
Settings	Define TRACE constant				
Reference Paths	Platform target: Any CPU V				
Signing	Prefer 32-bit				
Security	Allow unsafe code				
Publish	Optimize code				
Code Analysis	Errors and warnings				
	Warning level: 4				
	Suppress warnings:				

#### representation



Example	Description
int* p	p is a pointer to an integer.
<pre>int*[] p</pre>	p is a single-dimensional array of pointers to integers.
char* p	p is a pointer to a char.
void* p	p is a pointer to an unknown type.



The pointer indirection operator \* can be used to access the contents at the location pointed to by the pointer variable.

8

Obtains the address of a variable.

```
class Program
                                               5239160
ł
   public static unsafe void Method()
                                               5239156
   ł
       int x = 10;
                                               10
      int y = 20;
                                               20
       int* ptr1 = &x;
      int* ptr2 = &y;
                                               Press any key to continue . . .
      Console.WriteLine((int)ptr1);//address of x
      Console.WriteLine((int)ptr2);//address of y
      Console.WriteLine(*ptr1);//value of x
      Console.WriteLine(*ptr2);//value of y
   }
                                                  ON RUNNING THE CODE
   static void Main(string[] args)
                                                  AGAIN
   ſ
   Program.Method();
                                               12317384
    }
                                               12317380
    }
                                               10
                                               20
                                               Press any key to continue . . .
```

```
public static unsafe void Swap(int* a, int* b)
                                             C:\WINDOWS\system32\cmd.exe
ł
   int temp;
                                            Values before swap num1=5 num2=7
   temp = *a;
    *a = *b;
                                           Values after swap num1=7 num2=5
    *b = temp;
                                            Press any key to continue . . .
}
static unsafe void Main(string[] args)
{
int num1 = 5;
int num2 = 7;
int* x = &num1;
int^* y = &num2;
Console.WriteLine("Values before swap num1=" +*x + " num2=" +*y);
Program.Swap(x,y);
Console.WriteLine("Values after swap num1=" + *x + " num2=" + *y);
```

#### Structure

A data type that holds different types of data within a single group

```
struct Books {
   public string title;
   public string author;
   public string subject;
   public int book_id;
};
```

## Defining a Structure

```
Start

Structure employee

{

char name[10]

char address[20]

float salary

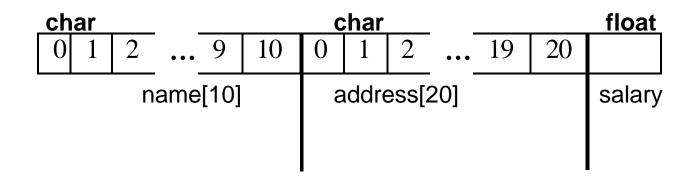
}

End
```

**Structure** keyword declares a structure in algorithms name, address and salary are the members of the structure **employee** is the structure name

## Defining a Structure (Contd.)

The members within the structure employee can be visualized as:



## Defining a Structure (Contd.)

```
Start

Structure employee

{

char name[10]

char address[20]

float salary

}

Structure employee e1

End
```

Structure e1 of the type employee is created

# Accessing the Members of a Structure

Members of structure are accessed as: Structure variable.Member variable

- **Example:** To access members of structure **e1** e1.name
- e1.address
- e1.salary

Structure variables can be assigned values e1.name = "Jackson" e1.address = "15/2, New York" e1.salary = 500,000

## Structures (Example)

```
To calculate the area of a rectangle:
 Start
Structure rectangle
int length
int breadth
Structure rectangle rect
declare area as integer
rect.length = 10
rect.breadth = 2
area = rect.length * rect.breadth
End
```

## Variant of a Structure

```
Start
Structure rectangle
{
int length
int breadth
}
Structure rectangle rect = {10,2}
End
```

Variable **rect** is defined and the values 10 and 2 is assigned for its members

struct Books {

public string title;

public string author;

public string subject;

public int book\_id;

};

public class testStructure { public static void Main(string[] args) { Books Book1; Books Book2; Book1.title = "C# Programming"; Book1.author = "Nuha Ali"; Book1.subject = "C# Programming Tutorial"; Book1.book id = 6495407;

}

Book2.title = "Telecom Billing"; Book2.author = "Zara Ali"; Book2.subject = "Telecom Billing Tutorial"; Book2.book\_id = 6495700;

Console.WriteLine( "Book 1 title : {0}", Book1.title); Console.WriteLine("Book 1 author : {0}", Book1.author); Console.WriteLine("Book 1 subject : {0}", Book1.subject); Console.WriteLine("Book 1 book id :{0}", Book1.book id); Console.WriteLine("Book 2 title : {0}", Book2.title); Console.WriteLine("Book 2 author : {0}", Book2.author); Console.WriteLine("Book 2 subject : {0}", Book2.subject); Console.WriteLine("Book 2 book id : {0}", Book2.book id); Console.ReadLine();

## **Structures**

- Custom data Types
- Can have methods
- Can have constructors
- Cannot implement inheritance

```
...
struct TestStruct
{
    public TestStruct()
        {
            //Constructor Implementation
        }
    public Method1()
        {
            //Method1 Implementation
        {
            public int dataMember;
        }
...
```

```
struct Books
     public string title;
      public string author;
      public string subject;
     public int book_id;
      public Books(string t, string a, string s, int id)
        title = t;
        author = a;
        subject = s;
        book id = id;
      public void Display()
        Console.WriteLine("Title : {0}", title);
        Console.WriteLine("Author : {0}", author);
        Console.WriteLine("Subject : {0}", subject);
        Console.WriteLine("Book Id :{0}\n",
book id);
```

};

```
class Program
```

```
public static void Main(string[] args)
{
    Books Book1 = new Books("C#
```

```
Programming", "Nuha Ali", "C# Programming
Tutorial", 6495407);
```

```
Books Book2 = new Books("Telecom Billing",
"Zara Ali", "Telecom Billing Tutorial", 6495700);
```

```
Book1.Display();
Book2.Display();
Console.ReadLine();
```

## **Enumerators (1)**

#### > They are a set of named constants.

```
using System;
public class food
public enum foodType
     Pizza,
     Pasta,
     Spaqhetti,
public void GetFoodOrder (String CustName, foodType order)
     //Process FoodOrder
 static void Main()
 food myDinner = new food();
myDinner.GetFoodOrder("Scooby", food.foodType.Pizza);
```

## **Enumerators (2)**

Enumerators in C# have numbers associated with the values.

Sy default, the first element of enum is assigned a value of 0 and is incremented for each subsequent enum element.

## **Enumerators (3)**

# The default value can be overridden during initialization.

```
""
"
public enum foodType
{
    Pizza = 1,
    Pasta = 3,
    Spaghetti = 5,
    }
```